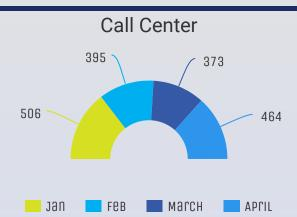
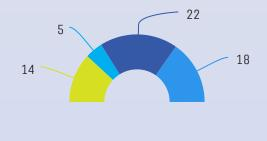
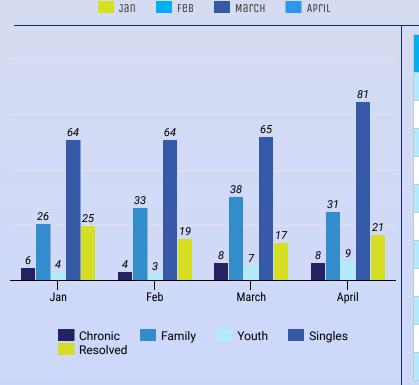
Region 3 HARA Report



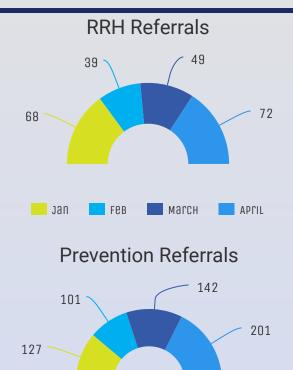
Street Outreach Referrals





FY24 By Name List

A by-name list is a comprehensive list of every household in Region 3 experiencing homelessness ~ 102 households total this month



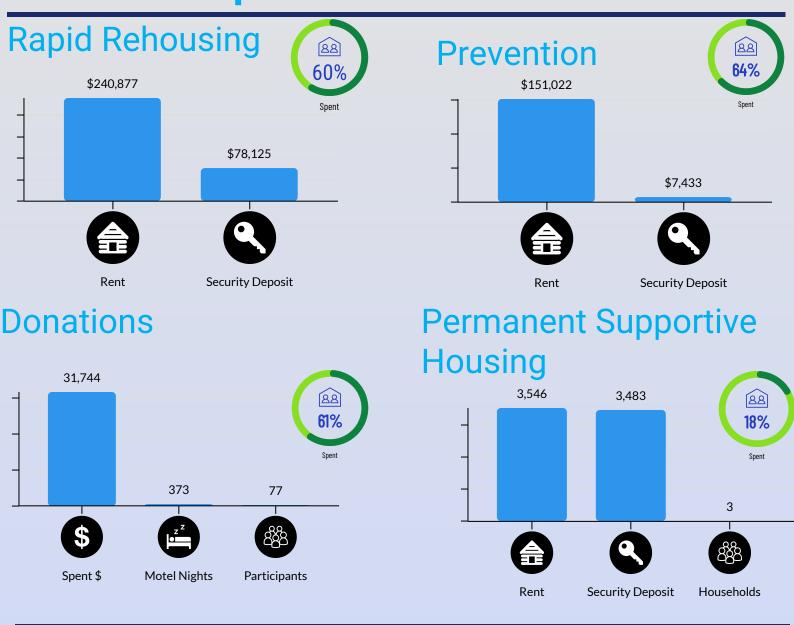
Jan 🔜 Feb 🔜 March 🔜 April

Literally homeless assessment location	April
Alcona	3
Alpena	18
Cheboygan	7
Crawford	5
losco	9
Montmorency	1
Ogemaw	6
Oscoda	1
Otsego	20
Presque Isle	1
Roscommon	1

🔇 Coordinated Entry

The system designed for prioritizing and matching households to available permanent housing resources

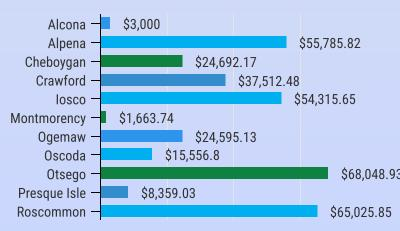
YTD Expenditures 10/1/23-9/30/24



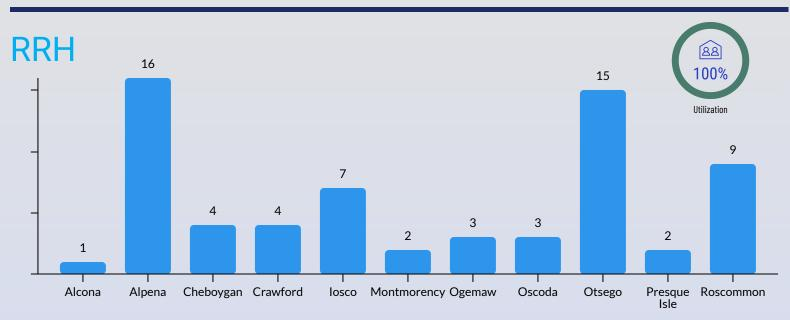
By County: April



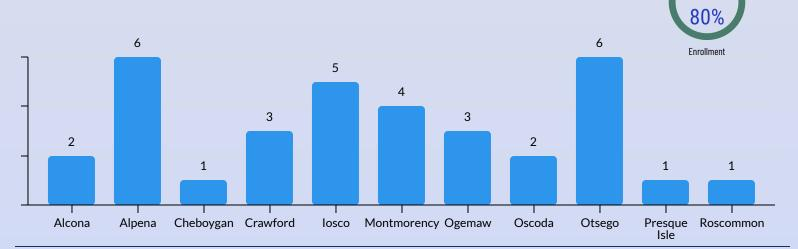
By County: YTD



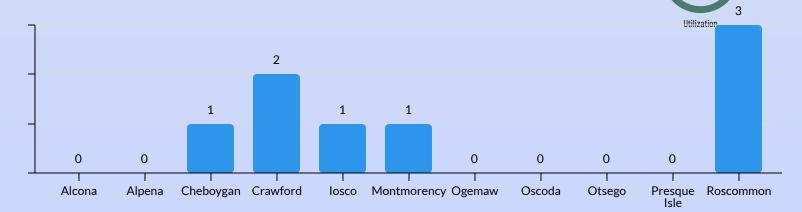
Supportive Services as of 2/28/2024



Street Outreach



Permanent Supportive Housing



80%

